

# EFFECT OF PLANT GROWTH PROMOTING RHIZOBACTERIA (PGPR) ON GROWTH OF CAULIFLOWER (*BRASSICA OLERACEA* L. VAR. *BOTRYTIS*)

Hussein Ali Salim<sup>1\*</sup>, Abbas Fadhil Ali<sup>2</sup>, Majida Hadi Mahdi Alsaady<sup>3</sup>, Uday Nayef Saleh<sup>1</sup>, Nassif Hameed Jassim<sup>1</sup>, Ali Rahim Hamad<sup>1</sup>, Jamal Abdulrahman Attia<sup>1</sup>, Jamal Jumaa Darwish<sup>1</sup> and Abdulhafid Falih Hassan<sup>1</sup>

<sup>1\*</sup>Directorate of Diyala Agriculture, Ministry of Agriculture, Iraq.
<sup>2</sup>College of Agriculture, University of Diyala, Iraq.
<sup>3</sup>College of Science, University of Baghdad, Iraq.

# Abstract

A field experiment was carried out at the Directorate of Diyala agriculture, Baqubah nursery, Iraq during August, 2018 to January, 2019 to assess the response of cauliflower (*Brassica oleracea* L. var. *botrytis* cv. rock) to bio fertilizer containing (*Bacillus megaterium, Azospirillum brasilense* and *Pseudomonas fluorescens*) as commercial formulation and different levels of nitrogen and phosphorus *viz.* 25, 50, 75 and 100%. The experiment was laid out in Randomized Complete Block Design consisting of 6 treatments with three replicates for each treatment. Application of nitrogen and phosphorus along with the bio fertilizer led to a significant increase in morphological traits and yield as compared to application of nitrogen and phosphorus without bio fertilizer. The maximum leaf length, leaf width, stem height, plant weight and yield ton/hectare were recorded in 75 and 100% of chemical fertilizers along with bio fertilizer, which reached (62.4, 64.3 cm), (30.9, 32.6 cm), (22, 21.9 cm), (1.394, 1.375 kg) and (59.758, 58.925 tons/hectare) respectively. The early days of cauliflower maturity were recorded at levels 50,75 and 100% of nitrogen and phosphorus with bio fertilizer, which reached 111, 111 and 111 days respectively as compared with using of chemical fertilizer alone 139 days.

Key words: cauliflower, Bacillus megaterium, Azospirillum brasilense Pseudomonas fluorescens, nitrogen and phosphorus.

# Introduction

Cauliflower *Brassica oleracea* var. *botrytis* L. is one of the most important winter vegetable among the crops belonging to the family Brassicaceae, where it's floral parts are used for culinary purposes (Sable *et al.*, 2016). The main goal for getting of high yield requires extensive use of chemical fertilizers, so farmers are repeatedly using chemical fertilizers, but it's costly and create environmental problems such as problem of soil deterioration. Also excess use of chemical fertilizers causes environmental pollution besides affecting the quality of fruit (Salim *et al.*, 2016). Therefore, there has recently been increased interest in practices of sustainable, organic and environment friendly agriculture in the world (Esitken *et al.*, 2005, 2006), thus the current trend is using bio fertilizers of microbial origin with limited use of

\*Author for correspondence : E-mail: h\_salim11111@yahoo.com

chemical fertilizers. Plant Growth Promoting Rhizobacteria (PGPR) is a very significant source for environment friendly farming, which used as bio fertilizer, PGPR can play important role in plant growth either directly by facilitating the uptake of nutrients from the environment or indirectly by reducing phytopathogens, also by enzymatic lowering of plant ethylene levels and by influencing the phytohormones production such as auxin, cytokinin and giberallin (Ibiene et al., 2012; Cakmakci et al., 2006; Bashan and Bashan, 2005; Lucy et al., 2004). Secretion of phytohormones from Bacteria can excess in production of root hairs and lateral roots, then increase water and nutrient uptake, subsequently Improving of growth (Persello Cartieaux et al., 2003). Bacillus megaterium is widespread in soil (Ali et al., 2009), it was industrially used for over 50 years due to it possesses a high capacity for the production of exoenzymes besides it has some very useful enzymes

(Adriana, Ş.I., 2011). Azospirillum sp improve the root system, through production of phytohormones, more tolerance against drought and salinity stresses and allowing absorption of more water and nutrients (Bashan et al., 2004). Pseudomonas strains are capable to control of soil pathogens, thus it enhances the plant growth and yield increased (Elekhtyar, 2015). The present investigation was undertaken to explore the effect of Bacillus megaterium, Azospirillum brasilense and Pseudomonas fluorescens with reduced levels of nitrogen and phosphor on growth of cauliflower.

## **Materials and Methods**

## Collection of cauliflower seedlings and PGPR bacteria

Cauliflower seedlings that belong to local variety (Rock) were collected from Baqubah nursery, whereas PGPR bacteria as commercial formulation that included (*B. megaterium*, *A. brasilense* and *P. fluorescens*) was obtained from a ministry of science and technology.

#### **Field experiment**

This study was conducted at the Directorate of Diyala agriculture, Baqubah nursery, Iraq during August, 2018 to January, 2019 to study the effect of PGPR bacteria as bio fertilizer beside the different levels of chemical fertilizer on the growth of cauliflower.

The chemical Fertilizer DAP (Di ammonium phosphate) that contain N=18 and P=46 was added at the rate 300 kg/hectare with 4 doses included 25, 50, 75 and 100%. Seedlings of cauliflower were sown directly in field on 29/8/2018 in rows with distances between them **Table 1:** The physical and chemical properties of the soil before planting.

Measurements	Value	Unit of measurement
Clay	328.1	g / kg soil
Silt	280.1	g / kg soil
Sand	391.8	g / kg soil
Texture of soil	Mixed clay	-
CaCO <sub>3</sub>	276.13	g / kg soil
Organic matter	1.4	%
N	34.89	mg / kg soil
Р	8.13	mg / kg soil
K	347.30	mg / kg soil
Ca	17.45	mill mole / liter
Mg	16.05	mill mole / liter
Na	2.36	mill mole / liter
HCO <sub>3</sub>	7.9	mill mole / liter
Cl	14.5	mill mole / liter
So <sub>4</sub>	20.85	mill mole / liter
Co <sub>3</sub>	0.0	mill mole / liter
Ec	5.93	ds Siemens \ m
pH	7.82	-

60 cm and between plants were 70 cm which arranged in a Randomized Complete Block Design (RCBD) with three replicates of each treatment where each replicate contain 6 plants, the land was prepared for cultivation by plowing, disking and ridging, then taking soil samples representing the depth of plowing (0 - 0.15 m) in order to record the physical and chemical properties of the soil, as set out in (Table 1). The bio fertilizer was added to each plant by drill the soil close the plant by deep 5 cm at 30/9/2018, also the chemical Fertilizer DAP was added at same method at 2/10/2018, the water was pumped through the drip irrigation system and adding phosphorus and NPK fertilizers at a rate of 80 and 40 kg / ha by this system after 30 days of planting. The details of the treatments employed are as under:

- 1. Bio fertilizer + chemical fertilizer 25 %
- 2. Bio fertilizer + chemical fertilizer 50 %
- 3. Bio fertilizer + chemical fertilizer 75 %
- 4. Bio fertilizer + chemical fertilizer 100 %
- 5. Only Bio fertilizer
- 6. Only chemical fertilizer 100 %

## **Growth parameters**

The following measurements were recorded such as number of leaves, plant diameter, plant length, leaf length, leaf width, stem length, plant weight / kg, yield ton/hectare, Maturity/days.

## Statistical analysis

The data was analyzed by one way Analysis of Variance (ANOVA) (Fisher and Yates, 1968).

## **Results and Discussion**

The effects of Bio and chemical fertilizers applications on leaves number and plant diameter of cauliflower were not significant (Fig. 1, 2). The effect of treatments 4 and 3 was highly significant in increasing of cauliflower plant length, which reached 77.7 and 75.9 cm respectively from other treatments (Fig. 3). The effect of treatments 3, 4

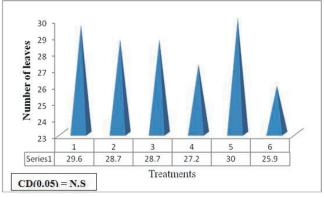
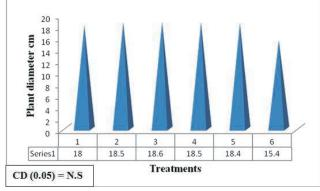
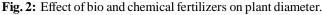


Fig. 1: Effect of bio and chemical fertilizers on number of leaves.

followed by 5 was significant in increasing leaf length and leaf width of cauliflower, which reached 62.4, 64.3, 59.2 cm and 30.9, 32.6, 30.3 cm respectively (Fig. 4,5),





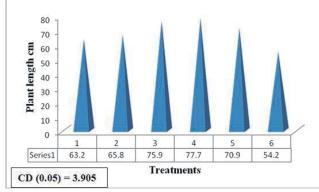
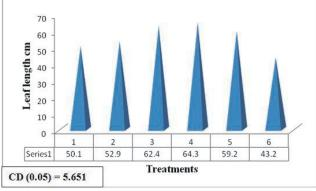
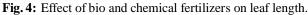


Fig. 3: Effect of bio and chemical fertilizers on plant length.





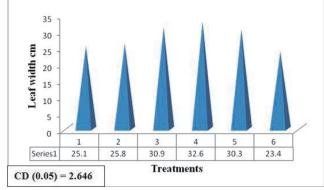
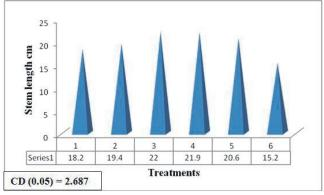


Fig. 5: Effect of bio and chemical fertilizers on leaf width.

the data in fig. 6 indicate that the treatments 3, 4, 5 showed the maximum rate of stem length, which reached (22, 21.9, 20.6 cm) respectively as compared with treatment 6 (15.2 cm), there was a significant effect of different treatments 1, 2, 3, 4, 5 on plant weight and yield ton/ hectare after the cauliflower harvest, which reached (1.167, 1.139, 1.394, 1.375, 1.311 kg) and (50.044, 48.807, 59.758, 58.925, 56.188 ton) as compared with treatment 6 (0.766 kg and 32.854 ton) respectively (Fig. 7,8), also the treatments 1, 2, 3, 4, 5 has led to reducing in rate of maturity days, which reached (132, 111, 111, 111, 117 days) respectively as compared with treatment 6 (139 day) (Fig. 9). From the above investigation, it is concluded that all growth traits of cauliflower were increased by application of bio fertilizer (*B. megaterium, A. brasilense* and *P.* 





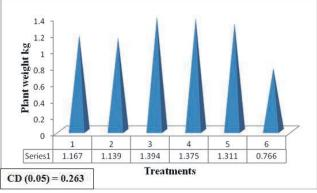


Fig. 7: Effect of bio and chemical fertilizers on plant weight.

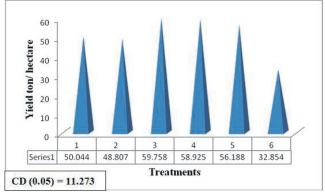


Fig. 8: Effect of bio and chemical fertilizers on yield ton/hectare.

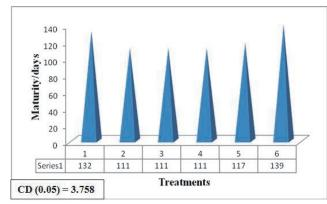


Fig. 9: Effect of bio and chemical fertilizers on Maturity/days.

fluorescens) with the gradual increase in the levels of nitrogen and phosphorus from 25 to 100 % as compared with using of chemical fertilizer alone. These findings are coming in conformity with the findings of Bhattacharya et al., (2000); Bhhattarai et al., (2005) and Budhathoki, (2006) who have reported an increase in yield of cauliflower by using bio fertilizer with different nitrogen levels. Application of chemical fertilizers with organic manure and bio-fertilizers may be attributed to improved vegetative growth, yield, nutrient availability and synthesis and transfer of carbohydrates (Singh, 1987). The stem height and stem diameter of cauliflower were highly significant due to the main effect of nitrogen and bio fertilizer (Azospirillum and Azotobacter) and their interactions (Bashyal, 2011). Azospirillum stimulates the growth and yield of several plants (Ramos et al., 2010; Hungria et al., 2010; Kappes et al., 2013). It plays an important role in enhancing the growth of cauliflower due to their ability to produce growth promoting substances such as gibberellins, indole acetic acid, riboflavin (B2), vitamin B12, thiamine (Sharma and Chandra, 2002; Shree et al., 2014). Usage of Azospirillum at the rate of 2 kg / ha led to increase in nutrient content of different plants such as chili, onion, okra, brinjal, tomato, cabbage and cauliflower (Subbiah, 1994). Cavallet et al., (2000) and Ramos et al., (2010) reported that the seeds that inoculated with Azospirillum spp and treated with nitrogen resulted to increment in plants length. Some strains of Bacillus megaterium can improve plant growth and control of pathogens (Chakraborty et al., 2006). Bacillus megaterium led to an increase of germination, height and weight in soybean plants for all different soils amended with phosphogypsum (Adriana, 2011). The bio fertilizers that included Pseudomonas fluorescens combined with Azotobacter chroococcum led to enhancing of growth performance, nutrition and increment in broccoli yield (Salim et al., 2018a). The productivity of cabbage significantly increased in response to the bio-fertilizer (Pseudomonas fluorescens and

*Azotobacter chroococcum*) which played an important role in enhancing of plant nutrient status and increasing the growth of cabbage plant (Salim *et al.*, 2018b).

# Conclusion

From the above investigation, it is concluded that the efficiency of bio-fertilizers (*B. megaterium*, *A. brasilense* and *P. fluorescens*) increased with the increase in the dose of chemical fertilizers, which included nitrogen and phosphorus from 25 to 100% through improvement of the growth characteristics of cauliflower.

#### References

- Adriana, Ş.I. (2011). Impact of *Bacillus megaterium* on fertilization with phosphogypsum, *Journal of Engineering Studies and Research.*, **17** (3): 93-97.
- Ali, B., A.N. Sabri, K. Ljung and S. Hasnain (2009). Quantification of indole-3-acetic acid from plant associated *Bacillus* spp. and their phytostimulatory effect on *Vigna radiata* (L.), *World Journal of Microbiology and Biotechnology*, 25(3): 519-526.
- Bashan, Y. and L.E. Bashan (2005). Bacteria. In: *Encyclopedia* of soils in the environment, Hillel D. (ed.). Elsevier, Oxford, U.K., **1**: 103-115.
- Bashan, Y. (2004). Azospirillum-plant relationships: physiological, molecular, agricultural and environmental advances (1997-2003). Canadian Journal of Microbiology, Ottawa, 50 (8): 521-577.
- Bashyal, L.N. (2011). Response of cauliflower to nitrogen fixing bio fertilizer and Graded levels of nitrogen, *the Journal of Agriculture and Environment.*, **12:** 41-50.
- Bhattacharya, P., R.K. Jain and M.K. Paliwal (2000). Biofertilizers for vegetables. *Indian Journal of Horticulture.*, **40(2)**:12-13.
- Bhattarai, S., S.K. Bajracharya and S.K. KC (2005). Isolation, identification and production of bacterial fertilizer for legume and non-legumes. *Annual report, Soil Science Division*, Nepal Agriculture Research Council, Khumaltar, Lalitpur, Nepal.
- Budhathoki, K.D., R. Bhattarai and N. Joshi (2006). Effect of bio pesticides on reducing the important diseases for organic vegetable production. In: G. Sharma and P. Thapa (eds.). Proceedings of National Workshop on Organic Agriculture and Food Security. Nepal Permaculture Group. Kathmandu. 59 -63.
- Cakmakci, R., F. Donmez, A. Aydn and F. Sahin (2006). Growth promoting of plants by plant growth-promoting rhizobacteria under greenhouse and two different field soil conditions. *Soil Biol. Biochem.*, **38**: 1482-1487.
- Cavallet, L.E. (2000). Produtividade do milho em resposta à aplicação de nitrogênio e inoculação das sementes com *Azospirillum* spp. *Revista Brasileira de Engenharia Agrícola e Ambiental, Campina Grande.*, **4**(1): 129-132.

- Chakraborty, U., B. Chakraborty and M. Basnet (2006). Plant growth promotion and induction of resistance in Camellia sinensis by *Bacillus megaterium*. J. Basic Microbiol., 46: 186-195.
- Elekhtyar, N.M. (2015). Efficiency of *Pseudomonas fluorescens* as Plant Growth-Promoting Rhizobacteria (PGPR) for the Enhancement of Seedling Vigor, Nitrogen Uptake, Yield and Its Attributes of Rice (*Oryza sativa L.*), *International Journal of Scientific Research in Agricultural Sciences.*, 057-067.
- Esitken, A., S. Ercisli, H. Karlidag and F. Sahin (2005). Potential use of plant growth promoting rhizobacteria (PGPR) in organic apricot production. In: *Proceedings of the International Scientific Conference of Environmentally Friendly Fruit Growing, Tartu, Estonia.*, 90-97.
- Esitken, A., L. Pirlak, M. Turan and F. Sahin (2006). Effects of floral and foliar application of plant growth promoting rhizobacteria (PGPR) on yield, growth and nutrition of sweet cherry. *Sci. Hort.*, **110**: 324-327.
- Fisher, R.A. and Yates (1968). Statistical method for research workers. Oliver and Boyd Ltd. Edinburgh and London, 10.
- Hungria, M. (2010). Inoculation with selected strains of Azospirillum brasilense and A. lipoferum improves yields of maize and wheat in Brazil. Plant and Soil, Amsterdam., 331(1-2): 413-425.
- Ibiene, A.A., J.U. Agogbua, I.O. Okonko and GN. Nwachi (2012). Plamt growth promoting rhizobacteria (PGPR) as biofertilizer: effect on growth of *Lycopersicum esculentus*. J. American Sci., 8(2): 318-324.
- Kappes, C. (2013). Inoculação de sementes com bacteria diazotrófica e aplicação de nitrogênio em cobertura e foliar em milho. Semina: Ciências Agrárias, Londrina, 34 (2): 527-538.
- Lucy, M., E. Reed and B.R. Glick (2004). Applications of free living plant growth-promoting rhizobacteria. *Antonie van Leeuwenhoek.*, 86: 1-25.
- Persello-Cartieaux, F., L. Nussaume and C. Robaglia (2003). Tales from the underground: Molecular plant rhizobacteria

interactions. Plant Cell Environ., 26:189-99.

- Ramos, A.S. (2010). Ação do Azospirillum lipoferum no desenvolvimento de plantas de milho. Revista Verde, Mossoró., 5 (4): 113-117.
- Sable, P.B., N.V. Maldhure and K.G Thakur (2016). Effect of bio fertilizers (*Azotobacter* and *Azospirillum*) alone and in combination with reduced levels of nitrogen on cost and returns of cauliflower, *International Journal of Research in Economics and Social Sciences.*, 6 (3): 235-239.
- Salim, H.A., A.K. Aziz, M.H. Mahdi, A.F. Ali, M. Ali, M.H. Salman, M.M. Hussein, L.K. Mohammed, M.S. Ahmed, A.Y. Khalil and T.A. Hadi (2018b). Efficacy of Bio-Fertilizers *Pseudomonas fluorescens* and *Azotobacter chroococcum* on Yield of Cabbage (*Brassica oleracea* L. Var. *Capitata*), Haya: *Saudi J. Life Sci.*, 3 (8): 561-562.
- Salim, H.A., A.K. Aziz, M.H. Mahdi, M.A. Ali, M.H. Salman, M.M. Hussein, L.K. Mohammed, M.S. Ahmed, A.Y. Khalil and T.A. Hadi (2018 a). Effect of Bio-Fertilizers Azotobacter chroococcum and Pseudomonas fluorescens on Growth of Broccoli (Brassica oleracea L. var. Italica), Journal of Advances in Biology, 11 (01): 2236-2240.
- Salim, H.A., I.S. Salman and B.N. Jasim (2016). Ipm approach for the management of wilt disease caused by *Fusarium* oxysporum f. sp. lycopersici on tomato (Lycopersicon esculentum), Journal of Experimental Biology and Agricultural Sciences., 4: 742-747.
- Sharma, A. and A. Chandra (2002). Economic evaluation and different treatment combinations of plant spacing and nitrogen in cabbage and cauliflower. *Current Agriculture.*, 26(1/2): 103-105.
- Shree, S., V.K. Singh and R. Kumar (2014). Effect of integrated nutrient management on yield and quality of cauliflower (*Brassica oleracea* var. *Botrytis* L.), *the bioscan.*, 9(3): 1053-1058.
- Singh, J.P. (1987). Leaf analysis of balanced nutrition of potato, Journal of the Indian Potato Association., **14:** 88-91.
- Subbaiah, K. (1994). Studies on the effect of nitrogen and *Azospirillum* on okra. *South Indian Horticulture.*, **39:** 37-44.